

The purpose of this report is to provide an assessment of the risk to life from fire in these premises, and, where appropriate, to make recommendations to ensure compliance with fire safety legislation.

The report does not address the risk to property or business continuity from fire.

## Company Name: Winchester City Council

## Address: Braxton House, Winnall manor Road, Winchester SO23 0LX

#### Assessment date: 23 September 2021.

This fire risk assessment should be reviewed by a competent person annually or at such a time as there is reason to suspect that it is no longer valid, or if there has been a significant change in the matters to which it relates, or if a fire occurs.

## Assessor:

Name: Ron Hedger, TecFire Ltd On behalf of Winchester City Council, Property Services Telephone number: (01962) 848076.

# 1. Conditions:

This Fire Risk assessment has been prepared and written for Winchester City Council using reasonable care and skill and, as far as reasonably possible, in accordance with generally accepted industry standards by a professional and competent Fire Risk Assessor. Fire protection measures are assessed on the assumption of a single, maximal fire development, irrespective of the likelihood of such a fire.

## The report is limited as follows:

It may be that certain conditions or situations were either not noted, not informed or not being performed during the visit and, therefore, non-inclusion of such conditions or situations in this report does not equate to legislative compliance.

Date: 29 September 2021

| No. | Issue which requires actioning  | Risk<br>Level | Completion<br>Timescale | Responsible<br>Officer | Actions<br>taken & date<br>completed. |
|-----|---|---------------|-------------------------|------------------------|---------------------------------------|
| 1   | <ul> <li>The following fire doors are no longer fit for purpose and should be re-hung or replaced:</li> <li>8<sup>th</sup> floor stair to lobby door (image 4)</li> <li>4<sup>th</sup> floor stair to lobby door (image 9)</li> <li>1<sup>st</sup> floor lobby to corridor door (image 11)</li> </ul> | Medium        |                         |                        |                                       |
| 2   | Additional exit signage is<br>required in the residents'<br>storage area to indicate the two<br>alternative exit routes to the Lift<br>Lobby area from both ends of<br>the store area.  | Medium        |                         |                        |                                       |
| 3   | The stair enclosure requires the installation of an AOV at high level to ensure the stair remains smoke free in a fire.   | Medium        |                         |                        |                                       |
| 4   | The smoke lobbies at each floor<br>level require the provision of<br>smoke ventilation to ensure<br>they remain smoke free in a<br>fire.  | Medium        |                         |                        |                                       |
| 5   | The fixing of cable in the plastic<br>conduiting on each common<br>access corridor, should be<br>confirmed as meeting the<br>requirements of the BS7671<br>Wiring Regs for fire resisting<br>supports.  | Medium        |                         |                        |                                       |

# **Executive Summary**

# 2. Risk Assessment Information:

### **Managing Fire Safety**

#### Good management of fire safety is essential to ensure:

- That fires are unlikely to occur;
- That if they do occur they are likely to be controlled or contained quickly, effectively and safely;
- That if a fire does occur and grow everyone in your premises is able to escape to a place of total safety easily and quickly.

This Fire Risk Assessment is central to good management practice in fire safety. It will help you ensure that your fire safety procedures, fire prevention measures, and fire precautions (plans, systems and equipment) are all in place and working properly, and it identifies issues that need attention.

#### The aims of the assessment are:

- To identify the fire hazards;
- To reduce the risk of those hazards causing harm to as low as reasonably practicable;
- To decide what physical fire precautions and management arrangements are necessary to ensure the safety of people in your premises if a fire does start.

The assessment is an organised and methodical look at your premises, the activities carried out there, and the likelihood that a fire could start and cause harm to those in and around the premises.

The **Significant Findings and Recommendations** section provides the basis for a plan to secure the necessary improvements.

#### Scope of the Fire Risk Assessment:

This assessment has been carried out in accordance with the Regulatory Reform (Fire Safety) Order 2005, and the appropriate National Guidance.

#### High

Where highly flammable or explosive materials are stored or used (other than in small quantities).

#### Where unsatisfactory structural features are present such as:

- A lack of fire resisting separation;
- Vertical or horizontal openings through which fire, heat and smoke could spread;
- Long and complex escape routes created by extensive subdivision of large floor areas by partitions, or the distribution of display units in shops or machinery in factories;
- Large areas of flammable/combustible or smoke producing surfaces on walls or ceilings.

# Where permanent or temporary work activities are carried out which have the potential for fire to start and spread such as:

- Workshops in which highly flammable materials are used, e.g. paint spraying;
- Areas where the processes involve the use of naked flame, or produce excessive heat;
- Large kitchens in works canteens or restaurants;
- Refuse chambers or waste disposal areas;
- Areas where foamed plastics or upholstered furniture are stored.

#### Where there is a significant risk to life in case of fire, such as where:

- Sleeping accommodation is provided for staff, the public or other visitors in significant numbers; treatment or care is provided where the occupants have to rely upon the actions of limited numbers of staff for their safe evacuation;
- There is a high proportion of elderly or infirm people, or people with temporary or permanent physical or mental disabilities, who need assistance to escape;
- Groups of people are working in isolated parts of the premises such as basements, roof spaces, cable ducts and service tunnels etc;
- Large numbers of people are present relative to the size of the premises (e.g. sales at department stores) or in other circumstances where only a low level of assistance may be available in an emergency (e.g. places of entertainment).

# **Medium**

- Where any outbreak of fire is likely to remain confined or only spread slowly, allowing people to escape to a place of safety.
- Where the number of people present is small and the layout of the workplace means they are likely to be able to escape to a place of safety without assistance.
- Where the workplace has an effective automatic warning system, or an effective automatic fireextinguishing, suppression or containment system, which may reduce the risk classification from high risk.

#### Low

• Where there is minimal risk to peoples lives and where the risk of fire occurring is low, or the potential for fire, heat and smoke spread is negligible.

# 2. Risk Assessment Information: Calculation

The following simple risk level estimator is based on a more general health and safety risk level estimator of the type contained in BS 8800, and based on PAS79.

| Likelihood | Potential consequences of fire |                  |                  |  |
|------------|--------------------------------|------------------|------------------|--|
| of fire    | Slight harm                    | Moderate<br>harm | Extreme harm     |  |
| Low        | Trivial risk                   | Tolerable risk   | Moderate risk    |  |
| Medium     | Tolerable risk                 | Moderate risk    | Substantial risk |  |
| High       | Moderate risk                  | Substantial risk | Intolerable risk |  |

Taking into account the fire prevention measures observed at the time of this risk assessment, it is considered that the hazard from fire (likelihood of fire) at these premises is:

#### In this context, a definition of the above terms is as follows:

| Low:    | Unusually low likelihood of fire as a result of negligible potential sources of ignition.  |
|---------|--|
| Medium: | Normal fire hazards (e.g. potential ignition sources) for this type of occupancy, with fire hazards generally subject to appropriate controls (other than minor shortcomings). |
| High:   | Lack of adequate controls applied to one or more significant fire hazards, such as to result in significant increase in likelihood of fire.                                    |

Taking into account the nature of the building and the occupants, as well as the fire protection and procedural arrangements observed at the time of this fire risk assessment, it is considered that the consequences for life safety in the event of fire would be:

| Slight harm Moderate harm Farm |  |
|--------------------------------|--|
|--------------------------------|--|

# In this context, a definition of the above terms is as follows:

| Slight harm:      | Outbreak of fire unlikely to result in serious injury or death of any occupant (other than an occupant sleeping in a room in which a fire occurs).          |
|-------------------|---|
| Moderate<br>harm: | Outbreak of fire could foreseeably result in injury (including serious injury) of one or more occupants, but it is unlikely to involve multiple fatalities. |
| Extreme<br>harm:  | Significant potential for serious injury or death of one or more occupants.   |

# Accordingly, it is considered that the risk to life from fire at these premises is:

| Trivial     |              |
|-------------|--------------|
| Tolerable   | $\checkmark$ |
| Moderate    |              |
| Substantial |              |
| Intolerable |              |

| 3. Premises Information  |   |
|--|---|
| Person/company managing the premises   | Winchester City Council.  |
| Nominated responsible person   | Amber Russell, Tenancy Services Manager, and Andrew Kingston,<br>Property Services Manager Winchester CC.   |
| Persons met on site  | Assessor was un-accompanied on site.  |
| Mix of residential and commercial (Y/N)  | No. Residential and ancillary only.   |
| Alterations notice in force (Y/N)  | No  |
| OCCUPANTS  |   |
| Total number of flats  | 39  |
| Number of tenanted flats   | 29 – Figures taken from previous WCC FRA, dated 9/9/2019  |
| Number of leaseholder flats  | 10  |
| Are any of the residents classed<br>as <b>vulnerable</b> due to age, or<br>group (Y/N) State group/s | No. The accommodation is 'General Needs' residential. The prevalence of disabilities and vulnerabilities is likely to be similar to that of the general population.   |
| BUILDING   |   |
| Main use   | Private residential dwellings.  |
| Approximate age  | 58 years  |
| Approximate footprint area (m2)  | 410m <sup>2</sup> measured from the Siteline Ltd floor plans, dated 2014.   |
| Type of construction   | The building is constructed with concrete cavity walls, concrete<br>floors and light concrete block internal partitions. A small<br>proportion of the external elevation is made up of vertically aligned<br>glazing with composite spandrel panels below windows. The<br>building has a flat roof consisting of a concrete substructure with<br>waterproof membrane covering, possibly composed of GRP.  |
| Description of the Premises  | Braxton House is a high rise tower block built in 1963.<br>The main superstructure is concrete, with all construction<br>separating the individual flats form the common access corridor<br>being solid masonry, as are the majority of the internal partitions.<br>Gas central heating was installed in 2016, for tenants and<br>leaseholders who requested it, with gas supply pipework and boiler<br>flues on the outside of the building.<br>A refuse bin store is located on the ground floor with a refuse<br>chute within a vertical shaft, above. A refuse hopper provides<br>access to the waste chute from the common access corridor at<br>each floor level, however, these hoppers are currently fixed shut to<br>prevent use. Each flat also has a designated storage shed on the<br>ground floor within the same compartment as the bin store.<br>The refuse bin store is separated from the adjacent storage at<br>ground floor level by a one hour fire shutter linked to a heat<br>detector within the bin store. In addition, a bespoke fire<br>suppression system (Autoquench AQ2000) is installed, activated by<br>a second heat detector within the bin store.<br>The Housing Estates Team manage the building and carry out |


| 3. Premises Information                    |  |
|--|--|
|  | daily visits, which include testing the sprinkler system once a week. The refuse bins are emptied once a week, currently Thursdays.  |
|  | Recycling bins are stored externally, next to the railings, to the rear of the property.   |
|  | A central lift provides access to floors from ground to seven with<br>the lift motor room located on the eighth floor. The lift motor room<br>is enclosed within fire resisting construction within the area of the<br>eighth floor, which is maintained as a fire sterile area, and<br>separated from the single stair by a glazed fire resisting partition<br>and door.  |
|  | The landings at each floor level have an electrical service enclosure (holding electrical meters), a dry riser enclosure and a store, which originally housed the old incinerator cupboards but from which the incinerators and associated equipment has been removed. The service enclosures are all contained within fire resisting construction, with fire resisting doors, kept locked, other than a number of the doors to the stores (see the main body of the report below for details).  |
|  | At each floor level, the stairwell is reached through a fire resisting<br>smoke lobby, consisting of two glazed partitions and two self-<br>closing fire resisting doors. At the base of the stair, a door provides<br>a final exit from the staircase direct to open air. A second fire<br>resisting door and partition provides access from the ground floor<br>corridor to the stair enclosure, while a third door and partition<br>provides access tot eh lift lobby and main entrance to the building.<br>This third partition is not fire resisting. |
|  | Front door is secure and has an electronic door entry system<br>(panel) which communicates directly to the individual flats. There<br>is a caretaker store is located on the ground floor, within the<br>compartment occupied by the bin store and individual 'shed'<br>stores. This is secured, and used only by the Estates Team.  |
|  | Each individual flat has a 30 minute fire resisting self-closing front<br>door, which gives access to a traditional protected entrance hall.<br>Within each tenanted flat, and some leaseholder flats (details of<br>which ones are currently not available), a fire detection and alarm<br>system has been installed, providing a mains powered smoke<br>detector with battery back-up, in the ceiling of the protected<br>entrance hall. Each flat has a small balcony which has a concrete<br>floor and steel balustrade.                               |
|  | Alterations to the building in the early 1990s replaced the original living room windows and spandrel panels with UPVC windows, and composite spandrel panels.   |
| Location of above premises within building | Whole building   |
| Any external cladding?                     | No external cladding is present on the building, however there are<br>several areas of vertically aligned composite spandrel panels of<br>unknown composition. (see comments below).   |

| 3. Premises Information  |   |
|--|---|
| Balcony assessment & solar shading installations (materials):              | The balconies have concrete floors and steel balustrades. The walls separating the balconies form the respective flats are constructed from brick, other than the elevation formed by the UPVC window/spandrel panels.  |
|  | <b>Ground floor</b> : Refuse room, shed store area, caretaker store, entrance lobby, corridor and stairwell.  |
| Common areas only, please state  | <ul> <li>Each habitable floor level: Stair landing, smoke lobby, access corridor, Service enclosures (dry riser, electrical services &amp; old incinerator/store).</li> <li>Eighth floor: Stair landing, tank room, lift motor room, roof area.</li> </ul>  |
| Do conditions support the  |   |
| Evacuation Strategy?   | Yes   |
| Is there a Premise Information<br>Box (Gerda) onsite?                      | Yes, but unable to access during the site survey to confirm contents.   |
| Areas excluded from report (if any)  | Individual flats  |
| Type of survey completed:  | Type One (non-destructive) – common parts only.   |
| General condition of common areas.   | Satisfactory, however a number of fire doors protecting the single stair require significant improvement or replacement.<br>Also, some minor issues, as reported below.   |
| Any recent history of fires in the building?                               | No.   |
| Risk of external fire spread<br>across building, or to other<br>buildings? | Generally, the external walls of the building are of non-combustible<br>materials, however, the vertically aligned composite spandrel<br>panels are of an unknown composition and might enable vertical<br>spread of fire, should a fire in a flat vent through the windows<br>below such a panel. Their composition should be investigated to<br>quantify this risk.<br>The risk of fire spread to adjacent building is insignificant due to |
|  | the significant separation distances involved.  |
| Evacuation Plan:   | Stay Put/ Delayed Evacuation for flat residents. Assembly points provided at either end of the car park should residents choose to evacuate, or the Fire & Rescue Service decide a full evacuation is required during firefighting operations.  |
| FLOORS   |   |
| Number of floors, including ground and basement.                           | Nine: ground; first; second; through to seventh with eighth floor holding the lift motor room.  |
| STAIRS   |   |
| Number of protected stairs   | One   |
| Number of unprotected stairs   | None  |
| Number of external stairs  | None  |
| Number of lifts provided   | One   |

| 3. Premises Information            |  |  |  |  |
|------------------------------------|--|--|--|--|
| BS9999: 2008 - Risk Profile        |  |  |  |  |
| Occupancy characteristic           | Ci (BS9999:2017) – Long term individual residential occupancy  |  |  |  |
| Potential fire growth rate         | 2 (Medium) – Resident shed storage represents the highest fire risk<br>in the common parts, as the bin store has been provided with both<br>containment (Fire Shutter) and suppression (AQ2000 system).  |  |  |  |
| Risk profile for this occupancy    | Ci2  |  |  |  |
| SURVEY                             |  |  |  |  |
| Assessment carried out by          | Ron Hedger   |  |  |  |
| Company                            | TecFire Ltd  |  |  |  |
| Telephone number                   | 0808 123 1702  |  |  |  |
| Communal Electrical Wiring &       | Cabling (are 18 <sup>th</sup> Edition standards being met?)  |  |  |  |
| Communal wiring/ cabling feedback: | The fixed electrical wiring system has been inspected in<br>accordance with the recommendations of the IEE Wiring<br>Regulations. The last inspection was carried out in July 2017 by<br>Wessex Response Ltd. Their recommended time frame for re-<br>testing is 5 yearly. |  |  |  |

# 4. Photographic evidence

# 1. Lightning conductor tape

















































# 5: Compliance questions and remedial action plan

| A: General |  |                  |   |                |                  |
|------------|--|------------------|---|----------------|------------------|
| Ref<br>No  | Compliance Question  | Yes, No<br>or NA | Remedial Action Plan (RAP) and Comments   | Risk<br>Rating | RAP<br>Completed |
| A1         | Is there an existing fire risk assessment?   | Yes.             | Dated 2 December 2020   | Low            |                  |
| A2         | Where there is an existing fire risk<br>assessment, have all remedial actions been<br>implemented? | No               | All low risk issues and most medium risk issues have been<br>addressed. Significant progress has also been made towards<br>completion of the remainder of the medium risk issues which<br>involve alterations to the layout and provision of fire protection<br>for the stair and ground floor corridor.                            | Medium         |                  |
| А3         | Are visitors and contractors informed of actions to take in case of fire?                          | Yes.             | Fire safety information leaflet and instruction provided on the communal noticeboard.   | Low            |                  |
| <b>A</b> 4 | Are fire safety conditions imposed on contractors?   | Yes              | Maintenance Team Contractors have suitable policies and<br>procedures in place.<br>The quality of fire stopping of new cable works appears to be<br>significantly improved since the previous assessment, indicating<br>better control of work procedures, although there are a small<br>number of new issues associated with this. | Low            |                  |
| A5         | Have fire prevention measures been brought to the attention of residents?                          | Yes              | Fire safety information leaflet and instruction provided on the communal noticeboard.   | Low            |                  |
| A6         | Is there adequate vehicular access to the premises for the fire service?                           | Yes              | FRS designated parking is within 25m of the dry riser inlet. This exceeds the recommended 18m, but distance is within a single hose length.   | Low            |                  |
| A7         | Is there an existing fire safety policy?   | Yes              | Stay put / delayed evacuation policy  | Low            |                  |

| B: H      | B: Hazard Identification - Source of Ignition  |                  |   |                |                  |  |  |  |  |
|-----------|--|------------------|---|----------------|------------------|--|--|--|--|
| Ref<br>No | Compliance Question  | Yes, No<br>or NA | Remedial Action Plan (RAP) and Comments   | Risk<br>Rating | RAP<br>Completed |  |  |  |  |
| B1        | Have all common area electrical systems been<br>inspected and tested periodically:<br><b>Note:</b> Ensure fixed installation is inspected at<br>intervals specified in BS 7671:2008. IEE Wiring<br>Regulations 17th Edition. | Νο               | <ul> <li>The last inspection was carried out in July 2017 by Wessex<br/>Response Ltd. Their recommended time frame for re-testing is<br/>5 yearly.</li> <li>However, additional communication cables have been<br/>installed on each floor level, in plastic conduiting. No evidence<br/>of steel fixings was seen on the tails of cables as they exited<br/>the conduiting.</li> <li>As all such cables are on escape routes, they should be<br/>fixed using steel fixings to prevent them from dropping<br/>and causing an obstruction in a fire. Opening up of the<br/>conduiting was outside the scope of this assessment.<br/>The provision of such fixings should be confirmed.<br/>(Image 5 shows a typical section of conduit and<br/>cables).</li> </ul> | Medium         |                  |  |  |  |  |
| B2        | Are portable electrical devices and flexes in the common areas tested and free from physical damage?   | N/A              | No portable electrical equipment seen during the survey   |                |                  |  |  |  |  |

| B: H       | B: Hazard Identification - Source of Ignition   |                  |  |                |                  |  |  |  |  |
|------------|---|------------------|--|----------------|------------------|--|--|--|--|
| Ref<br>No  | Compliance Question   | Yes, No<br>or NA | Remedial Action Plan (RAP) and Comments  | Risk<br>Rating | RAP<br>Completed |  |  |  |  |
|            | Are electrical, and service, intakes and distribution managed and controlled effectively?   |                  |  |                |                  |  |  |  |  |
| B3         | <b>Note:</b> fire doors (e.g. to electrical cupboards,<br>service ducts, boiler rooms etc) need not be self<br>closing where they are kept locked and labelled<br>with 'Fire Door - Keep locked shut' (blue<br>mandatory safety sign). It is good practice to<br>provide signage to indicate location of service<br>'shut offs' | Yes              |  | Low            |                  |  |  |  |  |
| B4         | Is lighting / heat producing equipment stored or located away from combustibles?  | N/A              | No heating provided in the common parts of the building.   |                |                  |  |  |  |  |
| <b>D</b> 4 |   |                  | All lighting equipment is fixed in place.  |                |                  |  |  |  |  |
| B5         | If fitted are lightning conductors periodically tested?   | Yes              | Last service carried out by Cuttings Lightning Protection and Earthing Engineers, dated 29/01/2021 | Low            |                  |  |  |  |  |
| B6         | Has all gas equipment supplied by the landlord<br>been subject to inspection and testing in<br>accordance with The Gas Safety (Installation<br>and Use) Regulations 1998 by a Gas Safe<br>Registered technician? Are gas meter cupboards<br>secure and any safety measures in an operable<br>condition?                         | N/A              | No gas equipment seen associated with the common parts of the premises.                            |                |                  |  |  |  |  |
|            | Are there reasonable measures taken to manage smoking?  |                  | No smoking signs soon in all common access corridors and in  |                |                  |  |  |  |  |
| B7         | <b>Note:</b> Demarcated, safe smoking areas for public and service users. Ensure prohibition on smoking in other locations.   | Yes              | No smoking signs seen in all common access corridors and in the entrance lobby.                    | Low            |                  |  |  |  |  |

| B: Ha     | B: Hazard Identification - Source of Ignition                              |                  |  |                |                  |  |  |  |  |
|-----------|--|------------------|--|----------------|------------------|--|--|--|--|
| Ref<br>No | Compliance Question  | Yes, No<br>or NA | Remedial Action Plan (RAP) and Comments                  | Risk<br>Rating | RAP<br>Completed |  |  |  |  |
| B8        | Do the local statistics indicate a low fire-raising problem for this area? | Yes              |  | Low            |                  |  |  |  |  |
| B9        | Does basic security against arson appear reasonable?                       | Yes              | All doors providing access into the building are secure. | Low            |                  |  |  |  |  |

| B: Ha     | B: Hazard Identification - Source of Fuel  |                  |   |                |               |  |  |  |  |
|-----------|--|------------------|---|----------------|---------------|--|--|--|--|
| Ref<br>No | Compliance Question  | Yes, No<br>or NA | Remedial Action Plan (RAP) and Comments   | Risk<br>Rating | RAP Completed |  |  |  |  |
| B10       | Are escape routes kept free of combustible materials?  | Yes              |   | Low            |               |  |  |  |  |
| B11       | Is the standard of housekeeping satisfactory?  | Yes              |   | Low            |               |  |  |  |  |
| B12       | Is there an absence of unnecessary fire load in close proximity to the premises or available for ignition by outsiders?  | Yes              |   | Low            |               |  |  |  |  |
| B13       | Are the arrangements for disposal of waste<br>adequate to prevent build-up - is secure storage<br>provided to prevent unauthorised access to<br>combustible materials? | Yes              | No accumulation of waste or other materials was seen during<br>the survey.<br>The waste bin store is adequately protected by fire<br>suppression and fire shutter to separate from the adjacent<br>storage. | Low            |               |  |  |  |  |
| B14       | Are the walls, floors and ceiling coverings free from combustible products?  | Yes              |   | Low            |               |  |  |  |  |

| B: Ha     | B: Hazard Identification - Source of Fuel  |                  |  |                |               |  |  |  |  |
|-----------|--|------------------|--|----------------|---------------|--|--|--|--|
| Ref<br>No | Compliance Question  | Yes, No<br>or NA | Remedial Action Plan (RAP) and Comments                                  | Risk<br>Rating | RAP Completed |  |  |  |  |
| B15       | Where furniture and furnishing are provided in<br>common areas and means of escape routes, are<br>they fire retardant in accordance with the<br>Furniture and Furnishings (Fire) (Safety)<br>Amendment Regulations 1989? | N/A              | No furnishings or furniture provide in the common parts of the building. |                |               |  |  |  |  |
| B16       | Where natural mains fed gas is supplied to the building are appropriate management systems implemented?  | Yes              | Gas supply pipes are external.   | Low            |               |  |  |  |  |
| B17       | Where compressed gas cylinders e.g. oxygen,<br>air, acetylene, stored or in use on the premises<br>and they managed appropriately?   | N/A              |  |                |               |  |  |  |  |

| B: Ha     | B: Hazard Identification - Source of Oxygen  |                  |   |                |               |  |  |  |
|-----------|--|------------------|---|----------------|---------------|--|--|--|
| Ref<br>No | Compliance Question  | Yes, No<br>or NA | Remedial Action Plan (RAP) and Comments | Risk<br>Rating | RAP Completed |  |  |  |
| B18       | Where oxygen supplies, cylinder/s or piped systems are evident are they managed appropriately? | N/A              |   |                |               |  |  |  |
| B19       | Air handling systems <b>do not</b> have the potential to spread a fire?                        | N/A              |   |                |               |  |  |  |
| B20       | Where oxygen supplies, cylinder/s or piped systems are evident are they managed appropriately? | N/A              |   |                |               |  |  |  |

| C: Pe     | C: People at risk:  |                  |  |                |               |  |  |  |  |
|-----------|---|------------------|--|----------------|---------------|--|--|--|--|
| Ref<br>No | Compliance Question   | Yes, No<br>or NA | Remedial Action Plan (RAP)<br>and Comments   | Risk<br>Rating | RAP Completed |  |  |  |  |
| C1        | Are people familiar with the premises?  | Yes              |  | Low            |               |  |  |  |  |
| C2        | Where young persons are known to live in the premises is there adequate protection provided?  | Yes              |  | Low            |               |  |  |  |  |
| СЗ        | Where vulnerable persons (alcohol, drugs or receiving treatment) are known to live in the premises is there adequate protection provided? | Yes              | No information has been provided to suggest that any<br>residents have presented as particularly vulnerable. However,<br>the current standard of fire protection is such that occupants<br>other than those of the flat of origin of fire will be adequately<br>protected from a fire. | Low            |               |  |  |  |  |

| C: Pe     | C: People at risk:  |                  |   |                |               |  |  |  |  |
|-----------|---|------------------|---|----------------|---------------|--|--|--|--|
| Ref<br>No | Compliance Question   | Yes, No<br>or NA | Remedial Action Plan (RAP)<br>and Comments  | Risk<br>Rating | RAP Completed |  |  |  |  |
| C4        | Where disabled residents are known to live in the premises is there adequate protection provided?   | N/A              | The accommodation is 'General Needs'. As such, although<br>there is a likelihood of elderly and other residents with<br>reduced mobility accommodated, it is considered that<br>occupants who are able to access the accommodation will be<br>able to safely evacuate from the accommodation. |                |               |  |  |  |  |
| С5        | Are there procedures in place to protect anyone<br>who could be working in enclosed, isolated parts<br>of the building, i.e. contractors in plant room or<br>on the roof? | Yes              | Contractors work activities are controlled with risk<br>assessments required covering any activities outside of that<br>expected of a resident.   | Low            |               |  |  |  |  |

| D: M      | D: Means for Giving Warning:   |                  |  |                |               |  |  |  |  |
|-----------|--|------------------|--|----------------|---------------|--|--|--|--|
| Ref<br>No | Compliance Question  | Yes, No<br>or NA | Remedial Action Plan (RAP)<br>and Comments   | Risk<br>Rating | RAP Completed |  |  |  |  |
| D1        | Does the building have an adequate means for giving warning in case of fire? Manual or Mechanical. | Yes              | The general evacuation policy is one of 'stay put' for residents<br>other than those of the flat of origin of fire. As such, no<br>communal fire alarm is required.  | Low            |               |  |  |  |  |
| D2        | Are individual flats/apartments provided with standalone fire detection systems? Where known.      | Yes              | All tenanted flats have mains powered smoke alarms with<br>battery back-up.<br>It is not known whether all lease hold flats also have this level<br>of fire detection and alarm, however, the assessment of this<br>provision is outside the scope of this assessment. | Low            |               |  |  |  |  |

| D: M      | D: Means for Giving Warning:   |                  |  |                |               |  |  |  |
|-----------|--|------------------|--|----------------|---------------|--|--|--|
| Ref<br>No | Compliance Question  | Yes, No<br>or NA | Remedial Action Plan (RAP)<br>and Comments   | Risk<br>Rating | RAP Completed |  |  |  |
| D3        | Is the fire alarm system serviced/maintained in accordance with BS 5839?<br><b>Note</b> : <i>Ensure a competent engineer services fire alarm system and carries out back up supply checks in accordance with current standards. Check for records in the fire logbook.</i> | N/A              | There are two heat detectors installed in the waste bin store<br>on the ground floor, associated with the fire shutter and fire<br>suppression system installed in the bin store.<br>These are serviced and maintained as part of the fire shutter<br>and fire suppression systems they are associated with. |                |               |  |  |  |
| D4        | Is the fire alarm systems checked by the occupier?<br><b>Note:</b> Occupier to ensure operation of a different call point (or detector) weekly (different zone each week). Ensure record of test made in fire logbook.   | N/A              |  |                |               |  |  |  |
| D5        | There is no evidence of false alarms or abuse of the common area system?   | N/A              |  |                |               |  |  |  |

| E: Mea | E: Means of Escape:  |                  |   |                |                  |  |  |  |
|--------|--|------------------|---|----------------|------------------|--|--|--|
| Ref No | Compliance Question  | Yes, No<br>or NA | Remedial Action Plan (RAP) and Comments | Risk<br>Rating | RAP<br>Completed |  |  |  |
| E1     | Are there sufficient exits for the number of people present that lead to a place of ultimate safety? | Yes              |   | Low            |                  |  |  |  |

| E: Mea | E: Means of Escape:  |                  |  |                |                  |  |  |  |  |
|--------|--|------------------|--|----------------|------------------|--|--|--|--|
| Ref No | Compliance Question  | Yes, No<br>or NA | Remedial Action Plan (RAP) and Comments  | Risk<br>Rating | RAP<br>Completed |  |  |  |  |
| E2     | Are all gangways and escape routes free from<br>obstruction and free from combustibles?<br><b>Note:</b> Escape routes should be free from<br>obstructions such as portable heaters of any type,<br>cooking appliances, upholstered furniture, coat<br>racks, temporarily stored items, waste bins,<br>electrical equipment (other than security and<br>emergency systems) etc. | Yes              |  | Low            |                  |  |  |  |  |
| E3     | Are floor surfaces in escape routes free from tripping, slipping and fire hazards?   | Yes              |  | Low            |                  |  |  |  |  |
| E4     | Is compartmentation of a reasonable standard?  | No               | Most of the penetrations through fire compartment floors to<br>accommodate new communication cables have been made<br>good, however new holes were seen through the floors of<br>the 2 <sup>nd</sup> and 1 <sup>st</sup> floor electrical enclosures, which had not<br>been fire stopped (see images 10, 12, 15 and 16).<br><b>These holes should be suitably fire stopped to</b><br><b>prevent the passage of heat and smoke from one</b><br><b>floor to another, in the event of a fire.</b>   | Low            |                  |  |  |  |  |
| E5     | Are all vents and service ducts etc suitably<br>protected, where appropriate, to prevent the<br>spread of fire and smoke?  | No               | A number of doors to electrical enclosures were found to be<br>warped sufficiently that the smoke seals and intumescent<br>fire seals might not operate effectively in a fire. This applies<br>to the doors on the 7 <sup>th</sup> , 6 <sup>th</sup> and 5 <sup>th</sup> floors. (see images 6, 7<br>and 8 above).<br>These doors should be serviced or replaced to ensure<br>that they will adequately prevent the passage of<br>heat and smoke from the electrical enclosures, to the<br>common access corridors at the 5 <sup>th</sup> , 6 <sup>th</sup> and 7 <sup>th</sup> floor<br>levels. | Low            |                  |  |  |  |  |

| E: Mea | E: Means of Escape:  |                  |  |                |                  |  |  |  |  |  |
|--------|--|------------------|--|----------------|------------------|--|--|--|--|--|
| Ref No | Compliance Question  | Yes, No<br>or NA | Remedial Action Plan (RAP) and Comments  | Risk<br>Rating | RAP<br>Completed |  |  |  |  |  |
| E6     | Are travel distances acceptable?<br><b>Note:</b> Escape routes should be short enough to<br>enable all people in the building to get to a place<br>of safety, outside the building, in about two to<br>three minutes. (In certain buildings e.g. Older<br>Person's Residential Units progressive/lateral<br>evacuation should be adopted to reduce need for<br>evacuation to outside areas.) | No               | The maximum travel distance from a flat front door to the<br>stair lobby entrance on each upper floor is approximately<br>6m, while the maximum recommended distance in current<br>guidance is for this to be limited to 4.5m for an unventilated<br>corridor.<br><b>The LGA Fire Safety in Purpose Built Blocks of Flats</b><br><b>document describes a very similar situation to that</b><br><b>found at Braxton House and recommends that the</b><br><b>additional travel distance can be accepted, provided</b><br><b>that the stair is adequately ventilated. See E8 below</b><br><b>for further details.</b> | Medium         |                  |  |  |  |  |  |
| E7     | Are internal protected staircase/s well maintained<br>and free from combustibles and/or ignition<br>sources.   | Yes              |  |                |                  |  |  |  |  |  |

| E: Means of Escape: |  |                  |  |                |                  |  |  |  |
|---------------------|--|------------------|--|----------------|------------------|--|--|--|
| Ref No              | Compliance Question  | Yes, No<br>or NA | Remedial Action Plan (RAP) and Comments  | Risk<br>Rating | RAP<br>Completed |  |  |  |
|                     |  |                  | The current requirement for single stair ventilation is for stair to have a $1m^2$ automatic opening vent at high level, operated by smoke detection in the common parts of the escape route, and for the lobby adjacent to the stair to have a $1.5m^2$ smoke vent to outside. Both the stair and smoke lobbies are provided with openable windows, but these require manual opening and will not clear smoke to allow residents to access the stair safely unless opened.  |                |                  |  |  |  |
|                     |  |                  | Adequate ventilation of the stair and lobby is also a compensatory measure for the excess travel distance within the common access corridor at each floor level.   |                |                  |  |  |  |
| E8                  | Are internal protected staircase/s provided with<br>suitable ventilation systems to ensure smoke is<br>removed efficiently?        | No               | An automatic opening vent and associated automatic<br>smoke detection system should be installed to<br>ensure that the stair enclosure is adequately<br>ventilated in a fire.  | Medium         |                  |  |  |  |
|                     |  |                  | In addition, the opening section of window in each<br>lobby should be replaced with a permanently open<br>vent to ensure that the smoke lobby associated with<br>each floor level is kept clear of smoke. Although<br>these windows are not 1.5m2 in area, it is<br>considered that the volume of the smoke lobbies is<br>sufficiently small that permanent ventilation of the<br>space would ensure that the atmosphere within<br>remains sufficiently clear of smoke for occupants to<br>safely reach the stair. |                |                  |  |  |  |
| E9                  | Are external stairways weather protected,<br>regularly maintained to avoid slipping hazards<br>such as algae, moss, leaves or ice? | N/A              |  |                |                  |  |  |  |
| E10                 | Are escape windows used if <b>YES</b> is this appropriate?   | N/A              |  |                |                  |  |  |  |

| E: Mea | E: Means of Escape:   |                  |   |                |                  |  |  |  |  |
|--------|---|------------------|---|----------------|------------------|--|--|--|--|
| Ref No | Compliance Question   | Yes, No<br>or NA | Remedial Action Plan (RAP) and Comments   | Risk<br>Rating | RAP<br>Completed |  |  |  |  |
| E11    | What is the condition of final fire exit doors?<br><b>Note:</b> Final fire exit doors should open in the<br>direction of travel. And should be free from<br>obstructions (inside and outside). Where there is a<br>risk of obstruction final fire exit doors should be<br>labelled 'Fire Door - Keep Clear. Appropriate<br>notices on how to open doors should be posted on<br>the door - E.g. 'Push Bar to Open'.                              | Good             | Both the main front door and the final exit from the base of<br>the stair are easily opened by a single action form the<br>escape side. | Low            |                  |  |  |  |  |
| E12    | Are there sufficient exits of suitable size to allow<br>safe egress for all residents?<br><b>Note:</b> Doorways should be at least 750mm wide<br>when up to 40 people per minute are expected to<br>use the exit route. No less than 1 metre wide<br>when up to 80 are expected. Increase of 75mm<br>for additional groups of 15 people. Where doors<br>are likely to be used by wheelchair users the<br>doorway should be at least 800mm wide. | Yes              |   | Low            |                  |  |  |  |  |
| E13    | Are corridors wide enough?<br><b>Note:</b> Corridors should generally be a minimum of<br>1 metre wide. Areas used by wheelchair users<br>require a minimum wide of 1.2 metres. In large<br>buildings corridor width may be greater.   | Yes              |   | Low            |                  |  |  |  |  |
| E14    | Can all exits be immediately opened in the direction of escape and without the use of a key?  | Yes              |   | Low            |                  |  |  |  |  |

| E: Mea | E: Means of Escape:  |                  |  |                |                  |  |  |  |  |
|--------|--|------------------|--|----------------|------------------|--|--|--|--|
| Ref No | Compliance Question  | Yes, No<br>or NA | Remedial Action Plan (RAP) and Comments  | Risk<br>Rating | RAP<br>Completed |  |  |  |  |
| E15    | Are all internal fire doors in good condition, fitted<br>with appropriate devices and in working order? In<br>accordance with BS8214: 2008. Fire Doors on<br>escape routes should be fitted with self-closing<br>devices and labelled 'Fire Door - Keep Shut' (blue<br>'mandatory' safety sign).<br><b>Note:</b> The fire resistance of a door assembly is<br>determined by subjecting a full-size construction<br>to test in accordance with the procedures laid<br>down in the appropriate fire resistance testing<br>standard, i.e. BS 476-22 or BS EN 1634-1. The<br>test standard requires the tested construction to<br>be fully representative of the assembly to be used<br>in practice in terms of materials and methods of<br>construction, size, number of leaves and mode of<br>operation including all glazed openings. Automatic<br>fire doors must be labelled 'Automatic Fire Door -<br>Keep Clear' (blue 'mandatory' safety sign) | Νο               | The following doors were found to be sufficiently warped or<br>twisted that they no longer fitted adequately into their<br>frames and cannot therefore be relied upon to provide<br>adequate fire protection to the stair:<br>• 8 <sup>th</sup> floor stair to lobby door (image 4)<br>• 4 <sup>th</sup> floor stair to lobby door (image 9)<br>• 1 <sup>st</sup> floor lobby to corridor door (image 11)<br><b>These doors should be serviced, re-hung or replaced</b><br>to ensure that they fit fully into their frames and are<br>able to adequately protect the stair from smoke and<br>heat from a fire. | Medium         |                  |  |  |  |  |
| E16    | Is the use of non-specific door opening devices<br>managed appropriately?<br>i.e. doors wedges open  | Yes              | None found during the survey.  | Low            |                  |  |  |  |  |

| E: Means of Escape: |   |                  |  |                |                  |  |  |  |
|---------------------|---|------------------|--|----------------|------------------|--|--|--|
| Ref No              | Compliance Question                                 | Yes, No<br>or NA | Remedial Action Plan (RAP) and Comments  | Risk<br>Rating | RAP<br>Completed |  |  |  |
|                     |   |                  | Additional exit signage is required in the residents' storage<br>area to indicate the two alternative exit routes to the Lift<br>Lobby area from both ends of the store area.  | Medium         |                  |  |  |  |
| E17                 | Is there a reasonable standard of fire safety signs | No               | The fire doors from the stair to the smoke lobby at each floor level requires fire door signage on both sides.   | Low            |                  |  |  |  |
|                     | and notices?  | No               | The fire doors from the smoke lobby to the common<br>corridor at each level should have the existing fire<br>door signs replaced with modern signs, and<br>additional fire door signs placed on the lobby side of<br>the door. |                |                  |  |  |  |

| E: Mea    | E: Means of Escape - Escape Lighting  |                  |   |                |               |  |  |  |  |  |
|-----------|---|------------------|---|----------------|---------------|--|--|--|--|--|
| Ref<br>No | Compliance Question   | Yes, No<br>or NA | Remedial Action Plan (RAP) and Comments   | Risk<br>Rating | RAP Completed |  |  |  |  |  |
| E18       | Are all escape routes (internal & external)<br>adequately illuminated?<br><b>Note:</b> All escape routes should be sufficiently lit for<br>people to see their way out safely. Emergency<br>escape lighting may be needed if walkways are<br>without natural daylight or are used at night. | Yes              | Emergency lighting is provided in the common access<br>corridors, stairs and ground floor generally, including<br>outside both final exits. | Low            |               |  |  |  |  |  |
| E19       | Does existing artificial lighting appear satisfactory?  | Yes              |   | Low            |               |  |  |  |  |  |
| E20       | Is the lighting provided in case of a lighting failure adequate to ensure safe escape in case of a fire?  | Yes              |   | Low            |               |  |  |  |  |  |

| E: Mea    | E: Means of Escape - Escape Lighting                             |                  |  |                |               |  |  |  |  |  |
|-----------|--|------------------|--|----------------|---------------|--|--|--|--|--|
| Ref<br>No | Compliance Question  | Yes, No<br>or NA | Remedial Action Plan (RAP) and Comments  | Risk<br>Rating | RAP Completed |  |  |  |  |  |
| E21       | Do emergency lighting units appear to be charging?               | Yes              | Service records seen identifying 3 luminaires which failed the 3 hour discharge test and were scheduled for replacement.         | Low            |               |  |  |  |  |  |
| E22       | Is emergency lighting maintained and tested according to BS5266? | Yes              | Annual service carried out on 11/3/21.<br>Monthly flash test carried out on 22/09/21, both by<br>Premiere Fire and Security Ltd. | Low            |               |  |  |  |  |  |

| F: Po     | F: Portable Firefighting Equipment   |                  |  |                |               |  |  |  |  |  |
|-----------|--|------------------|--|----------------|---------------|--|--|--|--|--|
| Ref<br>No | Compliance Question  | Yes, No<br>or NA | Remedial Action Plan (RAP) and Comments  | Risk<br>Rating | RAP Completed |  |  |  |  |  |
| F1        | Is portable fire fighting equipment provided in the common areas?<br><b>Note:</b> Ensure extinguishers are appropriate to the local risk and are fixed near exit doors and at appropriate heights (Handle of large extinguishers - approx. 1 metre from the floor. Handle of small hand held extinguishers approximately 1.5 metres from the floor). | Yes              | No portable firefighting equipment is provided in the stairs or common access corridors, which is considered to be suitable.<br>A CO <sub>2</sub> extinguisher is provided it the Lift Motor Room, a foam extinguisher inside the 8 <sup>th</sup> floor stair door and a 2 <sup>nd</sup> foam extinguisher is provided inside the Dry Riser Inlet enclosure on the Ground Floor. | Low            |               |  |  |  |  |  |
| F2        | Are they suitable for the purpose & of sufficient capacity?  | Yes              |  | Low            |               |  |  |  |  |  |

| F: Po     | F: Portable Firefighting Equipment  |                  |  |                |               |  |  |  |  |
|-----------|---|------------------|--|----------------|---------------|--|--|--|--|
| Ref<br>No | Compliance Question   | Yes, No<br>or NA | Remedial Action Plan (RAP) and Comments  | Risk<br>Rating | RAP Completed |  |  |  |  |
|           | Are the quantity and types of extinguishers adequate for the risk?  |                  |  |                |               |  |  |  |  |
| F3        | <b>Note:</b> Is there at least one extinguisher for each 200 metres of floor space? (minimum of 2 per floor, unless it is an upper floor of less than 100m <sup>2</sup> ).                      | Yes              |  | Low            |               |  |  |  |  |
|           | Are extinguishers correctly sited?  |                  | The provision of the extinguisher in the dry riser inlet   |                |               |  |  |  |  |
| F4        | <i>Note:</i> approx. 1 metre from the floor. Handle of small handheld extinguishers approximately 1.5 metres from the floor).   | Yes              | enclosure on the ground floor means that this is very<br>unlikely to be available for immediate use, other than<br>by the Fire Service during firefighting operations. | Low            |               |  |  |  |  |
|           | Are extinguishers clearly visible with signage if concealed?  |                  |  |                |               |  |  |  |  |
| F5        | <b>Note:</b> Where full body colour extinguishers (BS 5423) are still in use, firefighting equipment safety signs should be posted above the extinguisher (see guidance and information sheets) | Yes              |  | Low            |               |  |  |  |  |
| F6        | Are extinguishers unobstructed?   | Yes              | Other than the foam extinguisher in the dry riser enclosure.   | Low            |               |  |  |  |  |
| F7        | Are maintenance inspections of extinguishers<br>carried out and recorded in the logbook in line with<br>current standards?  | Yes              | The portable firefighting equipment was last service on 11/3/221 by premiere Fire and Security Ltd.  | Low            |               |  |  |  |  |
| F8        | Are tenants advised to purchase a fire blanket and multipurpose extinguisher?   | N/A              |  |                |               |  |  |  |  |
| F9        | Are staff trained in fire safety awareness?   | N/A              |  |                |               |  |  |  |  |

| G: Fix    | G: Fixed Installations  |                  |  |                |               |  |  |  |  |  |
|-----------|---|------------------|--|----------------|---------------|--|--|--|--|--|
| Ref<br>No | Compliance Question   | Yes, No<br>or NA | Remedial Action Plan (RAP) and Comments  | Risk<br>Rating | RAP Completed |  |  |  |  |  |
| G1        | Is the building provided with a sprinkler system?             | Yes              | Covers the ground floor bin store only   | Low            |               |  |  |  |  |  |
| G2        | Is the building provided with a dry/wet riser?                | Yes              |  | Low            |               |  |  |  |  |  |
| G3        | Is the building provided with a smoke control system?         | No               | See E6 and E8 above  | Medium         |               |  |  |  |  |  |
| G4        | Are fixed installations tested to current BS standards?       | Yes              | <ul> <li>Fire shutter serviced by Armashield Ltd on 01/02/21</li> <li>Suppression system serviced by Autoquench Ltd on 20/02/21</li> <li>Lift serviced by Temple Lifts Ltd on 03/09/21</li> <li>Dry riser serviced by Southern Dry Risers Ltd on 11/9/20</li> <li>Lightning conductor serviced by Cuttings Lighting Protection and Earthing Engineers on 30/11/20</li> <li>Emergency lighting serviced by Premier Fire and Security Ltd on 11/3/21</li> <li>Fire extinguishers serviced by Premier Fire and Security Ltd on 11/3/21</li> </ul> | Low            |               |  |  |  |  |  |
| G5        | Are all protection systems provided with appropriate signage? | Yes              |  | Low            |               |  |  |  |  |  |
| G6        | Are all protection systems provided with appropriate alarms?  | Yes              |  | Low            |               |  |  |  |  |  |
| G7        | Are hose reels provided?                                      | No               |  | Low            |               |  |  |  |  |  |

| G8 | Is the building provided with any other fixed installations? | Tes | 60 minute fire shutter to the entrance of the ground floor bin store. | Low |  |  |
|----|--|-----|---|-----|--|--|
|----|--|-----|---|-----|--|--|

| H: Ars    | H: Arson  |                  |  |                |               |  |  |  |  |  |
|-----------|---|------------------|--|----------------|---------------|--|--|--|--|--|
| Ref<br>No | Compliance Question   | Yes, No<br>or NA | Remedial Action Plan (RAP) and Comments  | Risk<br>Rating | RAP Completed |  |  |  |  |  |
| H1        | There was <b>no</b> physical evidence or local statistical evidence of arson. | Yes              |  | Low            |               |  |  |  |  |  |
| H2        | Are the premises reasonably secure during hours of darkness?                  | Yes              |  | Low            |               |  |  |  |  |  |
| H3        | Is there a reasonable standard of external lighting?                          | Yes              |  | Low            |               |  |  |  |  |  |
| H4        | Is external rubbish/ waste managed appropriately?                             | Yes              | External bins seen to be well managed away from the building with no build-up of rubbish seen. | Low            |               |  |  |  |  |  |
| H5        | Are wheelie bins lockable?  | No               |  | Low            |               |  |  |  |  |  |
| H6        | Are wheelie bins remote from the building?                                    | Yes              |  | Low            |               |  |  |  |  |  |
| H7        | Is CCTV provided?   | No               |  | Low            |               |  |  |  |  |  |

| I: Emergency Action Plan |  |                  |   |                |               |
|--------------------------|--|------------------|---|----------------|---------------|
| Ref<br>No                | Compliance Question  | Yes, No<br>or NA | Remedial Action Plan (RAP) and Comments | Risk<br>Rating | RAP Completed |
| 11                       | Is there an emergency plan in place?<br><b>Note:</b> Ensure there is a plan for raising the alarm, calling the Fire and Rescue Service and assembly point locations. | Yes              |   | Low            |               |

| I: Em     | I: Emergency Action Plan   |                  |   |                |               |
|-----------|--|------------------|---|----------------|---------------|
| Ref<br>No | Compliance Question  | Yes, No<br>or NA | Remedial Action Plan (RAP) and Comments   | Risk<br>Rating | RAP Completed |
| 12        | Are fire action notices in place and up to date.<br><b>Note:</b> In general, fire action notices should be posted next to all fire alarm call points.  | Yes              | Fire action notices seen on each common access corridor notice board  | Low            |               |
| 13        | <ul> <li>Have the needs and abilities of disabled, sensory impaired and less able-bodied persons been considered?</li> <li><b>Note:</b> Planning should take account of the needs of all occupants. It is essential to identify the abilities and needs of disabled people and make proper arrangements for their assistance.</li> </ul> | Not<br>known     | As the accommodation is 'General Needs' not specific<br>measures appear to be in place to deal with disabilities<br>outside those expected in the general population. | Low            |               |
| <b>I4</b> | Are visitors, contractors and members of the public (if applicable) considered as part of the plan.  | Yes              |   | Low            |               |
| 15        | Are staff informed, instructed in the operation of the alarm system, fire safety awareness?  | N/A              |   |                |               |
| 16        | Are fire drills undertaken at least twice a year?  | N/A              |   |                |               |

| J: Health and Safety |  |                  |   |                |               |
|----------------------|--|------------------|---|----------------|---------------|
| Ref<br>No            | Compliance Question  | Yes, No<br>or NA | Remedial Action Plan (RAP) and Comments | Risk<br>Rating | RAP Completed |
| J1                   | Were any non-Fire Safety issues found during the inspection? | No               |   | Low            |               |

| 6: Plan |  |
|---------|--|
|         |  |
|         | There is no common area fire alarm system installed, therefore no zone plan is available |
|         |  |
|         |  |
|         |  |
|         |  |
|         |  |
|         |  |