Winchester District Quarterly Economic Intelligence Dashboard



September 2023



Contents

Theme	Indicators	
Business Activity	 Business Performance Economic Growth Business Prices Inflation 	Page 1
Jobs and Earnings	 PAYE Employees PAYE Earnings Labour Demand Demand by Occupation 	Page 2
Unemployment	 Claimant Unemployment Local Claimants Youth Unemployment Local Young Claimants 	Pages 3-4
Spending and Sentiment	 Business Confidence Vacancies & Footfall Spending &Consumer House sales 	Page 5
Local Business Intelligence and Public Policy News	 Business-specific Intelligence and News Public Policy News 	Page 6

Business Activity

0.4

0.2

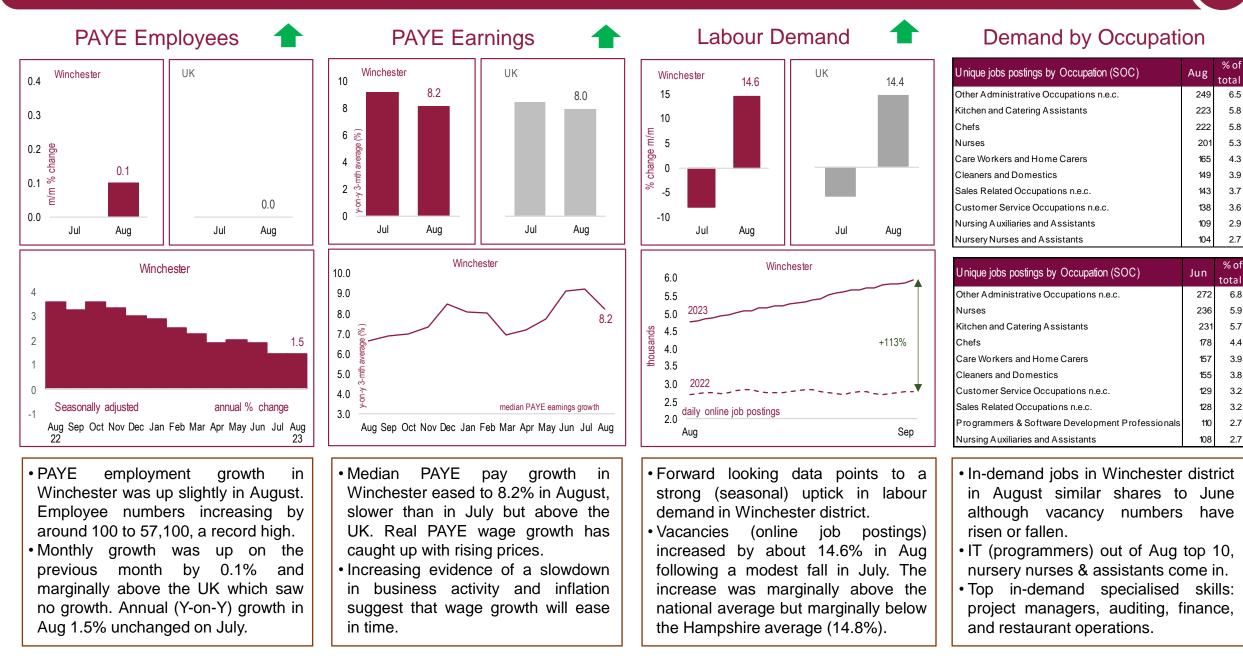
0.1

0.0



- Winchester expanded by 0.3% in Q2 faster than the Hampshire average.
- · GVA growth in the second guarter was driven by business services, ICT and construction.
- centre was encouraging despite the impact of the cost-of-living crisis and rise in interest rates.
- PMI survey data suggests business activity in the region deteriorating in July and August.
- helped bv lower prices for commodities and energy, but S. East business costs rose faster than UK. • Business selling prices (output price
- inflation) elevated yet slowest rise in 30-months, but S. East above UK.
- increased more slowly but fuel prices at 10 month high.
- Core (ex. food and energy) and services inflation rose more slowly than expected. Interest rates might have peaked with no change in Sep.

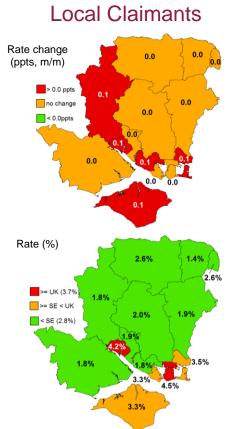
Jobs and Unemployment



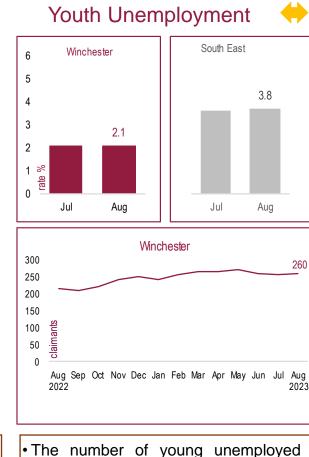
Unemployment



- Working age unemployed claimant counts in Winchester district (not adjusted for seasonal factors) saw a modest increase in August (+20) to stand at 1,550, and higher on the year (+120).
- The rate was unchanged at 2.0%, well below the region. But the count is 58% higher than pre-pandemic levels.

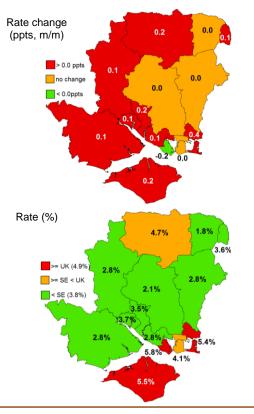


- Winchester district was one of nine local authorities in Hampshire & Isle of Wight to see no change in the monthly claimant count rate.
- Like most Hampshire & Isle of Wight authorities, Winchester is below the two benchmarks, with only the two cities above the UK rate. Gosport, Havant and Isle of Wight above SE.



The number of young unemployed claimants aged 18–24-year-olds in Winchester district saw little change in Aug (+5), but up on the year (+45).
The youth claimant unemployment rate was unchanged at 2.1%. The Winchester district 18-24-year-old rate is well below the South East (3.8%) the UK (4.9%) averages.

Young Local Claimants



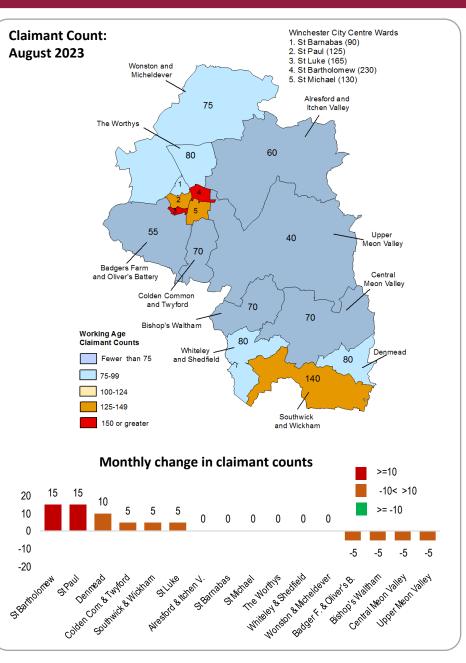
- Winchester district was one of four local authorities in Hampshire & Isle of Wight to see no change in the monthly claimant count rates.
- The district is one of nine Hampshire & Isle of Wight districts below the SE and UK rates, while Gosport (5.8%), Havant (5.4%), and IoW (5.5%) are above to the UK rate.

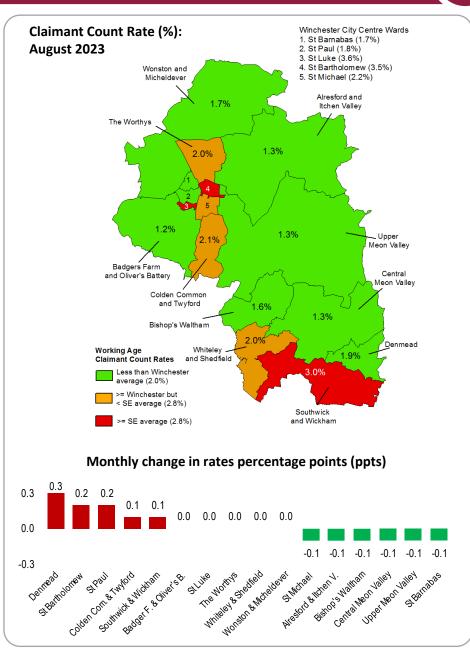
Jobs and Unemployment: Local Unemployment Claimants at Ward Level

• At the ward level in Winchester district, the number of unemployed claimants in August increased by 15 in St Paul and St Bartholomew wards.

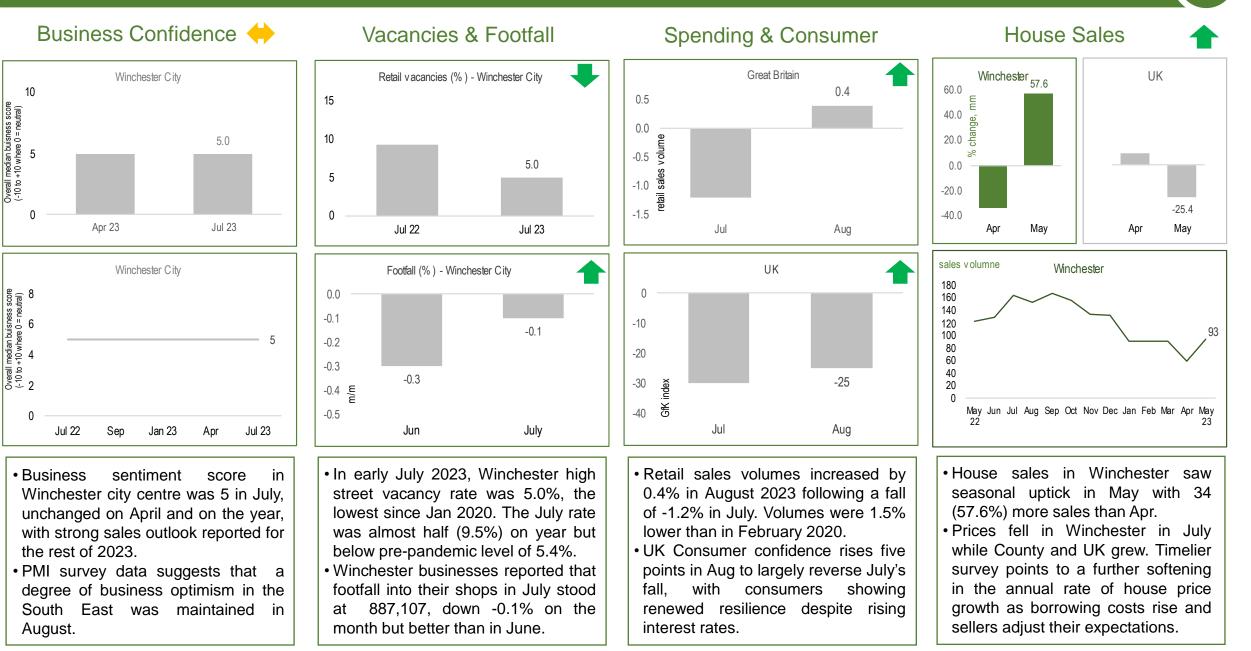
- All remaining wards fall within the threshold for little or no change (between -10 and +10 claimants).
- Five of the 16 district wards saw an increase in their claimant rates in August, with Denmead the highest at +0.3 percentage points.
- Five wards saw no monthly change in rates in August.
- The remaining six wards saw a decrease in rates of 0.1 percentage point.

St Luke, St Bartholomew and Southwick and Wickham wards are the only three wards with a working age unemployment rate above the South East average (2.8%). No Winchester district wards are above the UK average (3.7%) – but St Luke Ward is closest.





Spending and Sentiment



Business-specific Intelligence and News

- Persistent concerns over cost-of-living and rising interest rates should be denting business performance, but Winchester's city centre businesses reported good results in Q2. There was no change compared with March Q1 2023. Business confidence remains steady at the mid-point (5 score), but confidence was marginally stronger on the high street.
- Sales in Q1 2023 were subdued with no growth, however, over the first half of 2023 total median sales growth achieved 3.6%. Expectations for 2023 remain positive, albeit downgraded, with the expected increase in total sales for 2023 on 2022 now estimated at 6% (down from 7%), although independent traders less confident. The hospitality sector remains bullish with predicted sales growth of 15%.
- Close to half (45%) of businesses surveyed in July **expect profits to be higher in 2023 than last year**, lower than 53% in April due to persistent higher levels of inflation and higher interest rates.
- The High Street vacancy rate is 5%, the lowest since January 2020, and less than half the latest national High Street vacancy figure of 13.9%
- Latest Monthly Place Report for **July 2023 showed town footfall down 0.1%** but an improvement on June (-0.3%).
- New arrivals to Winchester City include Wenzel's Bakery and Claire's jewellery store, while the Boots Hearing outlet towards the top of the High Street has been sold.

Public Policy News

- Consultation on Improving Price Transparency and Product Information for Consumers launched by Government: Follows July report by Competition and Markets Authority (CMA) published a report into grocery unit pricing covering display of pricing information, hidden fees and drip pricing, fake and misleading reviews, online platforms and online interface orders. The views will also feed into the Digital Markets, Competition and Consumers Bill implementation. The consultation closes on 15 October 2023.
- **Department for Business and Trade** announced an indefinite extension to the use of CE marking for businesses.
- Environment Agency launches consultation launched on unlimited fines for the worst water polluters (closes 8 October 2023), potentially removing £250,000 penalty cap.
- Transfer of Local Enterprise Partnership (LEP) core functions to combined and local authorities. From April 2024, the Government's sponsorship and funding of LEPs will cease. The Government will now support local and combined authorities to take on the functions currently delivered by LEPs.
- DLUHC announces plans to scrap legacy EU laws on nutrient neutrality seen blocking the delivery of new homes. To mitigate Government pledged to double investment to £280m in the Nutrient Mitigation Scheme run by Natural England. DLUHC also announce full opening of the Cladding Safety Scheme (CSS), so all buildings in England over 11 metres have a pathway to fix unsafe cladding.

How to read 'traffic lights':



Refers to decline or growth relative to the previous period (GVA, PMI business activity and business prices indicators, job postings, business investment, retail and house sales).

In the case of inflation, PAYE employment & earnings and consumer sentiment, it refers to the direction of travel relative to the previous period.

For claimant count unemployment indicators the change refers to the rate not the level. For example, a decrease in youth unemployment would see a downward green arrow.



Little or no change on previous period.

† The local estimate is preliminary and it needs to be treated with a high degree of caution since it is based on the sectoral mix of the Portsmouth economy and the national sectoral impacts.

Sources:

The primary data sources are the Office for National Statistics (ONS) and HMRC, while additional data comes from several commercial sources such as S&P Global, Lightcast, CBI, BCC, HM Land Registry, the Bank of England and Winchester BID.

Monthly/Quarterly data for Business Activity, Jobs & Earnings, Unemployment and Sentiment & Investment.

In the case of several monthly indicators, the South East is used as a proxy geography for Winchester and Hampshire.

Estimates of payrolled employees and their pay from HMRC Pay As You Earn (PAYE) Real Time Information are preliminary but seasonally adjusted. Employment figures differ from the ONS Labour Force Survey (LFS) data. Moreover, median pay figures differ from the ONS Average Weekly Earnings (AWE) and are based on gross earnings which do not cover other sources of income, such as self-employment.

For further information on Winchester's labour market see Quarterly Labour Market Updates and Monthly Ward Claimant Count Reports available at:

https://www.hants.gov.uk/business/ebis/reports

Produced by Winchester City Council in partnership with the Economic & Business Intelligence Service (EBIS)

The information and views set out in this note are those of the authors and do not necessarily reflect the opinion of Portsmouth City Council. The Council nor any person acting on their behalf may not be held responsible for the use of the information contained therein. © Economic & Business Intelligence Service (EBIS), Hampshire County Council.



